

'Inspiring spaces where everyone is free to discover possibilities'

Strategic Resource Plan 2023-2027

Draft: 18 April 2023 Endorsed: 26 April 2023



Contents

Our M	issior	1	3
Our Vo	alues	and Guiding Behaviours	3
Our Ap	oproc	ach	3
1.0	Exec	utive Summary	4
2.0	Fina	ncial Statements 2023–2027	6
3.0	Note	es to the Strategic Resource Plan Financial Report 2023-2027	n
	1	Council Contributions	
	2	State Government Grants	
	3	Staff Resources	12
	4	Information & Communications Technology (ICT)	
	5	Library Resources and Materials	
4.0	Non	-Financial Resources	5



Our Vision

Inspiring spaces where everyone is free to discover possibilities.

Our Mission

To encourage lifelong learning, increase literacy and build strong, resilient communities across the Casey Cardinia region.

Our Values and Guiding Behaviours

Creativity

- Thinking of new ways to do things is crucial to our success
- We challenge the status quo, if we believe a better way is possible
- We cultivate creativity in others

Fairness

- We treat people fairly and recognise them as individuals
- We do not let our personal feelings bias our decisions about others
- We actively support social inclusion and connection
- We are accountable for our behaviour

Humour

- Our humour enables us to express how we feel.
- We like to laugh, bringing smiles to other people
- We use humour to build connections and create a positive experience for everyone

Love of Learning

- We love learning about new things.
- We believe there is always an opportunity to learn
- We learn from each other

Social Intelligence

- We are mindful of people's feelings
- We know what to do to put others at ease
- We are kind, compassionate and look for the best in each other

Teamwork

- When we all contribute, we excel
- We look out for each other
- We play to each other's strengths
- We work with our community

Our Approach

- We put people first
- Pay it forward
- Follow up and reciprocate good deeds
- Help each other grow
- Share our stories and learn from each other
- Share ideas freely
- Quick little steps
- Give new things a go
- Momentum not perfection

- Encourage each other to take calculated risks
- Build confidence and resilience by working to our strengths
- Encourage authentic and courageous conversations
- Embrace the opportunity to learn when, things don't go as planned
- Acknowledge our partners
- Celebrate success



1.0 Executive Summary

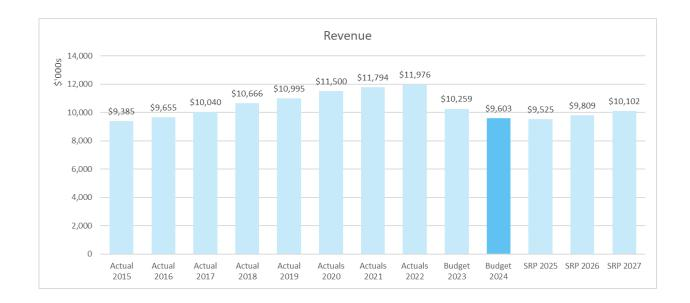
The Strategic Resource Plan supports the four-year Library Plan and has been developed in consultation with key staff, Board members, and the local community.

The financial statements have been prepared in accordance with the Local Government Act, maintaining a reporting framework that is consistent with the principles of sound financial management.

Casey Cardinia Libraries (CCL) is funded by the City of Casey and the State Government.

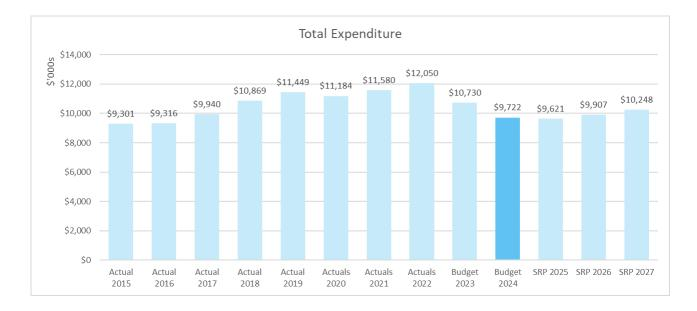
The 2023–2027 Strategic Resource Plan (SRP) takes into account key decisions made by the CCL Board made throughout the course of the 2022–2023 financial year. This SRP is based on the restructure of the CCL staffing model to allow for further provision of service to the community whilst maintaining Member Council contributions within rate cap. It is assumed that new outreach projects identified within the 2023 Service Review are all delivered within the first 6 months of the 2023–2024 financial year and all ongoing costs of these projects have been included.

	Revised Budget		Forecast Est	Forecast Est	Forecast Est
	2022-23	2023-24	2024-25	2025-26	2026-27
City of Casey	6,614,090	7,198,580	7,085,180	7,333,160	7,589,820
	64.48%	74.96%	74.38%	74.76%	75.14%
Cardinia Shire	963,303	0	0	0	0
	9.39%	0.00%	0.00%	0.00%	0.00%
State Government	2,440,589	2,207,392	2,240,289	2,273,670	2,307,560
	23.79%	22.99%	23.52%	23.18%	22.84%
CCL - Operations	239,166	197,515	199,686	201,899	204,178
	2.33%	2.06%	2.10%	2.06%	2.02%
Total Income	10,257,148	9,603,487	9,525,155	9,808,729	10,101,558





	Revised	Dudget	Forecast	Forecast	Forecast
	Budget	Budget	Est	Est	Est
	2022-23	2023-24	2024-25	2025-26	2026-27
Employee Costs	7,887,663	6,607,846	6,837,922	7,076,030	7,322,453
IT & Communications	645,294	645,000	641,100	652,350	663,770
Promotions & Marketing	99,097	102,960	104,760	106,600	108,460
Administration	519,200	433,303	418,538	425,506	432,952
Library Materials	1,412,074	1,505,013	1,459,530	1,484,740	1,510,390
Library Materials - Expense	351,299	358,640	361,377	367,700	374,130
Library Materials - Capital	1,060,775	1,146,373	1,098,153	1,117,040	1,136,260
Furniture & Equipment	166,213	428,362	159,098	161,880	209,710
Total Expenditure	10,729,541	9,722,484	9,620,948	9,907,106	10,247,735





2.0 Financial Statements 2023-2027

Comprehensive Income Statement

For the Years ending June 30									
	Note	Revised	Budget	Forecast	Forecast	Forecast			
	NOLE	Budget	budget	Est	Est	Est			
		2022-23	2023-24	2024-25	2025-26	2026-27			
Revenue									
Council Contributions	1	7,577,393	7,198,580	7,085,180	7,333,160	7,589,820			
State Government Grants	2	2,440,589	2,207,392	2,240,289	2,273,670	2,307,560			
Interest on Investments	4	78,767	87,500	87,500	87,500	87,500			
Other income	5	162,250	110,015	112,186	114,399	116,678			
Total Income		10,258,999	9,603,487	9,525,155	9,808,729	10,101,558			
Expenditure									
Employee Costs	6	7,887,663	6,607,846	6,837,922	7,076,030	7,322,453			
IT & Communications	8	645,294	645,000	641,100	652,350	663,770			
Library Materials	9	351,299	358,640	361,377	367,700	374,130			
Promotions & Marketing	10	99,097	102,960	104,760	106,600	108,460			
Administration	11	519,200	433,303	418,538	425,506	432,952			
Depreciation	12	1,204,712	1,085,721	1,123,700	1,163,030	1,203,700			
Total Expenditure		10,707,265	9,233,471	9,487,397	9,791,216	10,105,465			
Net Gain(loss) disposal of plant &		(1,851)	0	0	0	0			
Equipment		(1,001)	0	0	0	0			
Total comprehensive result		(450,118)	370,017	37,758	17,513	(3,907)			



Balance Sheet

As at June 30					
	Revised	Budget	Forecast	Forecast	Forecast
	Budget	buuget	Est	Est	Est
	2022-23	2023-24	2024-25	2025-26	2026-27
ASSETS	\$	\$	\$	\$	\$
Current Assets					
Cash Asset	70,000	70,000	70,000	70,000	70,000
Financial Assets	2,593,991	2,447,844	2,324,901	2,199,374	2,026,047
Receivables	50,000	60,000	60,000	70,000	80,000
Inventories					
	2,713,991	2,577,844	2,454,901	2,339,374	2,176,047
Non-Current Assets					
Fixed Assets	3,238,449	3,727,462	3,861,013	3,976,903	4,119,173
Right-of-use assets	0	0	0	0	0
TOTAL ASSETS	5,952,440	6,305,307	6,315,915	6,316,277	6,295,221
LIABILITIES					
Current Liabilities					
Payables	610,044	462,712	355,079	282,224	207,419
Lease Liabilities	0	0	26,661	26,661	26,661
Employee Entitlements	1,485,752	1,537,754	1,591,575	1,647,280	1,704,935
	2,095,796	2,000,465	1,973,315	1,956,165	1,939,015
Non-Current Liabilities					
Employee Entitlements	100,728	178,909	178,909	178,909	178,909
Lease Liabilities	0	0	0	0	0
TOTAL LIABILITIES	2,196,524	2,179,374	2,152,224	2,135,074	2,117,924
NET ASSETS	3,755,916	4,125,932	4,163,690	4,181,203	4,177,296
EQUITY					
Members Contribution on Formation	1,528,173	1,528,173	1,528,173	1,528,173	1,528,173
Accumulated Surplus	2,227,743	2,597,759	2,635,517	2,653,030	2,649,123
TOTAL EQUITY	3,755,916	4,125,932	4,163,690	4,181,203	4,177,296



Statement of Change in Equity			
As at June 30			
2023			
Bal at the beginning of the financial year	5,675,098	3,623,859	2,051,239
Comprehensive result	(450,118)	(450,118)	
Withdrawal of Cardinia Shire Council Equity	(1,469,065)	(945,999)	(523,066)
Balance at end of financial year	3,755,916	2,227,743	1,528,173
2024			
Bal at the beginning of the financial year	3,755,916	2,227,743	1,528,173
Comprehensive result	370,017	370,017	
Balance at end of financial year	4,125,932	2,597,759	1,528,173
2025			
Bal at the beginning of the financial year	4,125,932	2,597,759	1,528,173
Comprehensive result	37,758	37,758	
Balance at end of financial year	4,163,690	2,635,517	1,528,173
2026			
Bal at the beginning of the financial year	4,163,690	2,635,517	1,528,173
Comprehensive result	17,513	17,513	
Balance at end of financial year	4,181,203	2,653,030	1,528,173
2027			
Bal at the beginning of the financial year	4,181,203	2,653,030	1,528,173
Comprehensive result	(3,907)	(3,907)	
Balance at end of financial year	4,177,296	2,649,123	1,528,173



Statement of Capital Works						
For the Years ending June 30	For the Years ending June 30					
	Revised Budget	Budget	Forecast	Forecast	Forecast	
	Revised Budget	Duugot	Est	Est	Est	
	2022-23	2023-24	2024-25	2025-26	2026-27	
Capital Expenditure						
Library Materials	1,060,775	1,146,373	1,098,153	1,117,040	1,136,260	
Motor Vehicles	0	152,000	0	0	45,000	
Furniture & Equipment **	166,213	276,362	159,098	161,880	164,710	
	1,226,988	1,574,735	1,257,251	1,278,920	1,345,970	

Statement of Human Resources					
For the years ending June 30					
	Revised Budget	Budget	Forecast	Forecast	Forecast
	Kevised budget	Budget	Est	Est	Est
	2022-23	2023-24	2024-25	2025-26	2026-27
Staff Expenditure					
Employee costs - Operating	7,887,663	6,607,846	6,837,922	7,076,030	7,322,453
Total Staff Expenditure	7,887,663	6,607,846	6,837,922	7,076,030	7,322,453
	EFT	EFT	EFT	EFT	EFT
Staff Numbers	96	66	66	66	66
Permanent full time	34	27	27	27	27
Permanent part time	128	78	78	78	78



Statement of Cash Flows					
Year ended June 30					
	Revised Budget	Budget	Forecast	Forecast	Forecas
	Kevised budget	Buuger	Est	Est	Est
	2022-23	2023-24	2024-25	2025-26	2026-27
	\$	\$	\$	\$	\$
Cash Flow from Operating Activities					
Income from:					
Council Contributions	7,577,393	7,198,580	7,085,180	7,333,160	7,589,820
Government Grants	2,440,589	2,207,392	2,240,289	2,273,670	2,307,560
Interest Income	78,767	87,500	87,500	87,500	87,500
Overdue Fines	0	0	0	0	C
Other Income	162,250	110,015	112,186	114,399	116,678
	10,258,999	9,603,487	9,525,155	9,808,729	10,101,558
Payments for:					
Employee Costs	8,656,433	6,607,846	6,837,922	7,076,030	7,322,453
Library Materials	351,299	358,640	361,377	367,700	374,130
Computer Services	645,294	645,000	641,100	652,350	663,770
Other Costs	645,447	563,413	550,448	559,256	568,562
	10,298,473	8,174,899	8,390,847	8,655,336	8,928,915
Net Cash Inflow from Operating Activities	(39,475)	1,428,588	1,134,308	1,153,393	1,172,643
Cash Flow from Investing Activities					
Payments for:					
Proceeds for sale of Plant & Equipment	0	0	0	0	C
Payment for Books, Furniture, Plant & Equipment	(1,226,988)	(1,574,735)	(1,257,251)	(1,278,920)	(1,345,970)
Net Cash (Outflow) from Investing Activities	(1,226,988)	(1,574,735)	(1,257,251)	(1,278,920)	(1,345,970)
Cash Flow from Financing Activities					
Payments for:					
Withdrawal of Cardinia Shire Council from RLC	(207,658)	0	0	0	C
Net Cash (Outflow) from Financing Activities	0	0	0	0	(
Net Increase/Decrease in Cash	(1,266,463)	(146,147)	(122,943)	(125,527)	(173,327)
Cash at the beginning of the year	3,930,454	2,663,991	2,517,844	2,394,901	2,269,374
Cash Held at End of Year	2,663,991	2,517,844	2,394,901	2,269,374	2,096,047



3.0 Notes to the Strategic Resource Plan Financial Report 2023-2027

1 Council Contributions

During the 2022–2023 financial year, the Cardinia Shire Council withdrew from the CCL Regional Library Agreement. This withdrawal was effective 1 December 2022 and has been reflected in the below figures.

Councils Contribution	Revised Budget	Budge	orecast Est Forecast Est		F	orecast Est
	2022-23	2023-24	4 2024-25	2025-26	2	2026-27
Population*	446,359	403,869	415,621	427,390		438,658
Councils Contribution	7,577,393	7,198,580	7,085,180	7,333,160	7,	589,820
Average Contrib per Capita	\$16.98	\$17.82	2 \$17.05	\$17.16		\$17.30
2020 Victorian RLCs Average Contribution per	capita**	\$ 32.23	3		\$	32.23

*Forecast population estimate source <u>https://forecast.id.com.au</u> for the 2022-2023 Revised Budget – 42% of Cardinia Shire Council's Estimated Population was applied, representing the 5 months of service provision within CCL.

**Regional Library Corporations include - West Gippsland Regional Library, Easern Regional Libraries, Geelong Regional Libraries, Whitehorse Manningham Regional Library Corporation and Yarra Plenty Regional Library.

2 State Government Grants

The State Government establishes a funding agreement with each Library Corporation/Municipality. The current agreement expires June 30, 2023. The state funding is primarily calculated on population and in FY2023 there was a 1.5% increase in the amount received. For the purposes of this SRP, it is assumed that 1.5% increase on Government Grants will be received each year.

State Funding	Revised	Budget	Forecast Est	Forecast Est	Forecast Est
state runding	Budget	Budget	FOIECUSTEST	FOIECUSTEST	FOIGCUSTEST
	2022-23	2023-24	2024-25	2025-26	2026-27
Population	446,359	403,869	415,621	427,390	438,658
State Funding	2,440,589	2,207,392	2,240,289	2,273,670	2,307,560
Average Contrib per Capita	\$5.47	\$5.47	\$5.39	\$5.32	\$5.26



3 Staff Resources

Employee costs includes salaries and wages, overtime, travel cost, staff training and development, and on-costs. Increases allow for banding adjustments and scheduled increases.

The current Enterprise Agreement is in effect until 24 November 2023 and all employment costs have been calculated to take into account agreed salary increases, Included in the budgeted employments costs are the scheduled increases to the Super Guarantee Percentage, as published by the ATO.

Employee costs in the 2024 budget have been based on the new staffing structure being implemented in the 2022-2023 financial year.

Not included in the 2024 budget is an additional funding call from Vision Super for Defined Benefits. The VBI of 103.2% as at 28 February 2023 satisfies APRA's Superannuation Prudential Standard 160 (SPS 160) and a funding call is not anticipated at this time.

Human Resources	Revised Budget	Budget	Forecast	Forecast	Forecast
	Revised budget	Buuger	Est	Est	Est
	2022-23	2023-24	2024-25	2025-26	2026-27
Employee Costs	7,887,663	6,607,846	6,837,922	7,076,030	7,322,453
Total Staffing EFT	96	66	66	66	66
% of total expenditure	73.51%	67.96%	71.07%	71.42%	71.45%
Population	446,359	403,869	415,621	427,390	438,658
Expenditure per capita	\$17.67	\$16.36	\$16.45	\$16.56	\$16.69
2020 State Average Expenditure per capita					\$25.09



4 Information & Communications Technology (ICT)

The ICT road map informs investment in new products and platforms used by CCL over the life of the Library Plan. CCL has aligned the operational and capital expenditure budget to reflect the current operational requirements of the organisation and allow greater flexibility in service delivery.

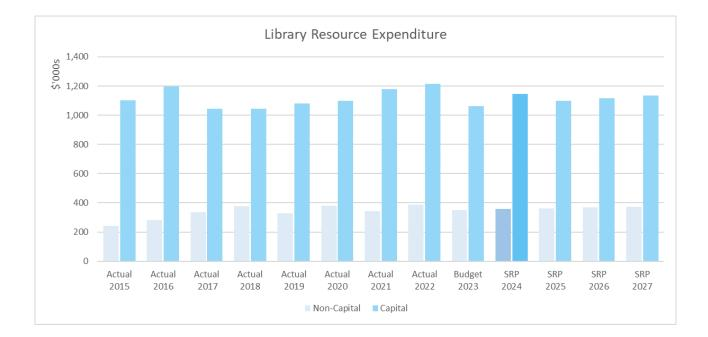
Information & Communications Technology (ICT)	Revised Budget	Budget	orecast Est	⁻ orecast Est	Forecast Est
	2022-23	2023-24	2024-25	2025-26	2026-27
Telecommunications	42,091	55,000	56,000	57,000	58,000
Data Communications	89,191	175,000	178,100	181,220	184,400
ILMS	48,204	130,000	117,000	119,050	121,130
Computer Software & Support	465,808	285,000	290,000	295,080	300,240
Total ICT	645,294	645,000	641,100	652,350	663,770
% of total expenditure	6.27%	7.89%	7.64%	7.54%	7.43%
Population	446,359	403,869	415,621	427,390	438,658
Expenditure per capita	\$1.45	\$1.60	\$1.54	\$1.53	\$1.51



5 Library Resources and Materials

CCL is aligning its collection to balance ongoing demand for traditional library materials, increasing use of electronic resources, data bases and downloadable services in line with community expectations.

Library Resources	Revised Budget	Budget	Forecast	Forecast	Forecast
			Est	Est	Est
	2022-23	2023-24	2024-25	2025-26	2026-27
Non-Capital	351,299	358,640	361,377	367,700	374,130
Capital	1,060,775	1,146,373	1,098,153	1,117,040	1,136,260
Total Library Resources	1,412,074	1,505,013	1,459,530	1,484,740	1,510,390
% of total expenditure	13.71%	18.41%	17.39%	17.15%	16.92%
Population	446,359	403,869	415,621	427,390	438,658
Expenditure per capita	\$3.16	\$3.73	\$3.51	\$3.47	\$3.44
2020 State Average Expenditure per Capita		\$5.78			





4.0 Non-Financial Resources

The library buildings within the City of Casey are owned and maintained by the Council.

There are five service points in the City of Casey:

- Bunjil Place Library
- Cranbourne Library
- Doveton Library
- Endeavour Hills Library
- Hampton Park Library

Casey Cardinia Libraries Locked Bag 2400, Cranbourne, 3977 Telephone: 5990 0100 ccl.vic.gov.au © @CaseyCardiniaLibraries © @CasCarLibraries